



The e-DECA system allows early childhood professionals and families to screen, assess and promote protective factors associated with resilience and healthy social and emotional development of Infants, Toddlers and Preschoolers. The comprehensive assessment and planning system supports professionals and families in building children's initiative, creating strong attachments, developing self-regulation skills and reducing problematic behaviors using strategies from the DECA Program. The system can be used to evaluate the impact of the DECA Program and ensure that children have the strengths they need to reach their highest potential. Strategies are available for Infants, Toddlers and Preschoolers!

Self-Guided Tour: Go to <a href="https://e-deca2.org/">https://e-deca2.org/</a> and click the LOGIN button. Then submit these login credentials - <a href="https://e-deca2.org/">Username is e-DECA and password is Testing1!</a>

<u>IMPORTANT</u>: If you would like to try entering a rating yourself or use the data within the system, it is essential that you use the "Sandbox Site" and the "Sandbox Group." Failing to do so could make it impossible for others to test out the system.

User Name:	e-DECA		
Password:	•••••		
			Forgot Password?
		Log In	

Interested in learning more about using the system?

Please contact DCRC at (866) 872-4687 or <a href="mailto:DECA@devereux.org">DECA@devereux.org</a>.





## **HOW TO Access a Single Rating Report**

1. Go to View Ratings/Reports → By Child



2. For *Site*, be sure to select "DCRC." Then you may select whichever child you wish to view, OR you can just copy the selections shown below:

Select a Child for whom you	wish to view ratings/reports:
Choose Site:	DCRC ▼
Choose Group:	Preschoolers ▼
Choose Child:	Raines, Mikal, 09/30/2014, M ▼
OR	
Search by Last Name:	Go●

3. Once you select a child, choose "Select a Report" and from the *Assessment* dropdown menu, select the appropriate Assessment Type. For our selection shown above, we need to select the *DECA-P2*.

○ View All Ratings for this Chi OR, ■ Select a Report	ld	
Assessment:	Deca-P2- 36 months up to 6 years ▼	

4. The next dropdown menu is where you will need to select "Single Rating." Once you do that, another dropdown menu will appear, and you can select whichever rating you want to view.

Select a Report	
Assessment:	Deca-P2- 36 months up to 6 years ▼
Report Type:	Single Rating ▼
Select a Rating:	DECA-P2; 2018/01/04; Post; Teacher; Stewart, Trevor ▼

5. Once you hit "Submit," another window should open with your Single Rating Report! If another window does not open, please be sure to check your pop-up blocker settings for your browser.





## **HOW TO Access DECA Strategies**

1. Go to e-DECA Management → Manage Children → Work with Existing Children



- 2. Next, click on the button that says "Display All Children"
- 3. Choose a child, and click on "Select" underneath the column titled "Ratings"



4. Then click on "Strategies" next to the Rating you want to review

Toddler Child Rating Values									
Rating Date	Rating Period	Rater Name	Rater Type	Descr	AR	Z	SR	TPF	Options
2017/12/27	Pre	Alleyne, Pop	Р	Raw Score T-Score Percentile Description	18 28 1 N	15 31 3 N	5 28 1 N	87 28 1 N	Strategies
2017/12/27	Pre	Wade, Phoebe	Т	Raw Score T-Score Percentile Description	54 46 35 T	35 59 82 T	18 48 42 T	51	Edit Rating Strategies

5. You can now view all of the DECA strategies. Use the check boxes to select the desired strategies. At the bottom of the page, you can choose how the report is displayed: as an HTML or PDF file with Classroom, Home, or both types of strategies, and you can also select either English or Spanish! Please note that the report opens in a new window. If you do not see it, be sure to check your pop-up blocker settings for your browser.

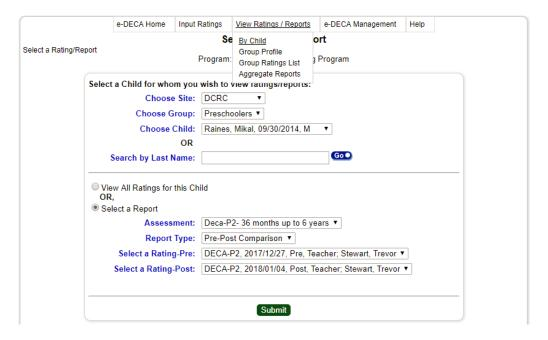




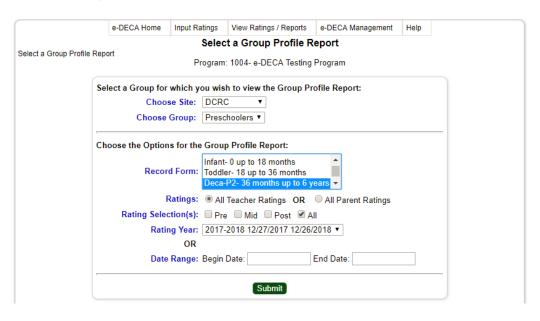


## **HOW TO Access Other Useful Reporting Tools**

Getting a Pre-Post Comparison: To see how a child's assessment scores have changed over time, click on View Ratings/Reports → By Child. Be sure all of the parameters match the picture below and then press the "Submit" button.



Getting a Group Profile: To see an entire group's score at a glance, click on View Ratings/Reports → Group Profile. Be sure all of the parameters match the picture below and then press the "Submit" button.







## Try Out the System in Our Sandbox!

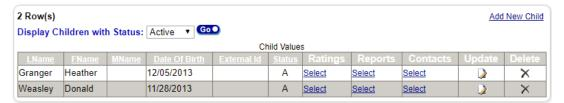
If you want to enter your own ratings or try something else, you are welcome to use the "Sandbox Site" and "Sandbox Group." To get there, go to e-DECA Management  $\rightarrow$  Manage Groups  $\rightarrow$  Work with Existing Groups.

	e-DECA Home	Input Ratings	View Ratings / Reports	e-DECA Managemer	<u>1t</u>	Help	
			Select a Group	Manage Children	F		
Select a Group		Program	: 1004- e-DECA Testing F	Manage Groups	١	Work with Existing Grou	<u>ps</u>

Choose Site: Sandbox Site and Choose Group: Sandbox Group, and click "Submit."

Select a Site for which you wish to work with the Groups:					
Choose Site:	Sandbox Site ▼				
Choose Group:	Sandbox Group ▼				
Submit					

From the next screen, you can click "Select" under "Roster" to see all of the children in that Site and Group. Feel free to add a rating to one of the children already there OR add your own by clicking "Add New Child."



For more information on how to play in the Sandbox, visit any of our Help sections, which can be found at the top of any page within the e-DECA system. We highlight recommend the  $Help \rightarrow Video\ Demos$  section as a way to learn that is more interactive than just reading the Instruction Manual.

Pricing & Purchasing: To start using the e-DECA, you will need to purchase an annual license as well as ratings. Ratings can be purchased By Assessment (flat fee per assessment) or By Child (flat fee per child). You can make your purchase here: <a href="http://bit.ly/2DllyPG">http://bit.ly/2DllyPG</a> or from <a href="mailto:Kaplan Early Learning Company">Kaplan Early Learning Company</a>.

Required: e-DECA Annual License, \$249.95					
By Assessment Ratings	Option #1 - \$1.00 per rating				
By Child Ratings	Option #2 - \$2.95 per child				